

Pearwood Gardens Eaglescliffe

millerhomes

the place to be[®]

04 Living in Eaglescliffe

08 Welcome Home

10 Plot Information

12 Floorplans

46 The Miller Difference

52 Useful Contacts

54 How to Find Us

A new home. The start of a whole new chapter for you and your family. And for us, the part of our job where bricks and mortar becomes a place filled with activity and dreams and fun and love. We put a huge amount of care into the houses we build, but the story's not finished until we match them up with the right people. So, once you've chosen a Miller home, we'll do everything we can to make the rest of the process easy, even enjoyable. From the moment you make your decision until you've settled happily in, we'll be there to help.









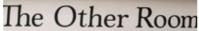


Pearwood Gardens 0:



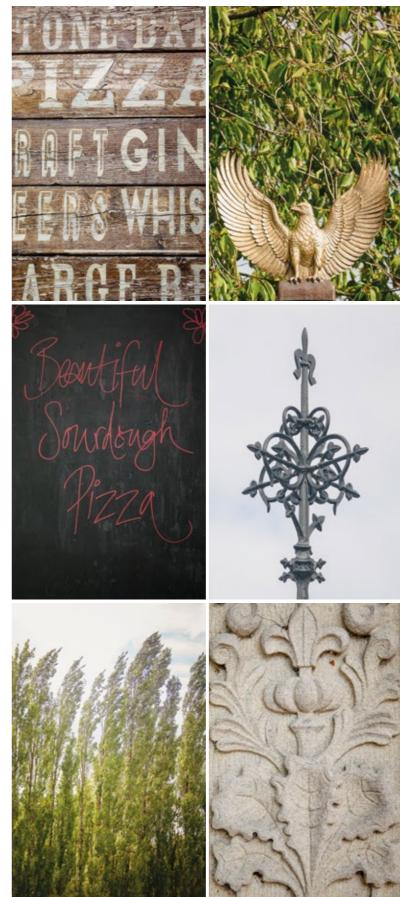
Fifteen minutes from the centre of Middlesbrough by road or rail, Pearwood Gardens is just five minutes' walk from Allens West railway station, for services between Saltburn and Bishop Auckland, and 30 minutes from Eaglescliffe Station which offers additional direct services to London, reaching Kings Cross Station in under three hours. For travel further afield, Teesside International Airport is just over 5 minutes' drive away.











Local shops include a One Stop convenience store beside Eaglescliffe Station, open from 6am to 11pm every day. Three quarters of a mile away, the Orchard Shops precinct incorporates a Sainsbury's Local, a Post Office, a pharmacy, a florist, a baker, a café and a takeaway. Across the River Tees, on Yarm's picturesque High Street, is a diverse assortment of shops including a large Co-op, a hardware store, pet supplies, building societies, a bank and beauticians and hairdressers, interspersed with pubs, cafés, restaurants and takeaways.

06 Pearwood Gardens

Within a beautiful new residential quarter on the edge of Eaglescliffe, a mile from the lively market town of Yarm and less than two miles from the A66, this attractive selection of energy efficient three and four bedroom homes is perfect for travel throughout the north east. With good local amenities and excellent rail connections, it combines convenience with the opportunity to settle down in a small, welcoming community. Welcome to Pearwood Gardens...

The artist's impressions (computergenerated graphics) have been prepared for illustrative purposes and are indicative only. They do not form part of any contract, or constitute a representation or warranty. External appearance may be subject to variatic



Plot Information

Ingleton See Page 12







Kingston



Hampton See Page 20

Hudson See Page 22

Linton

See Page 24

Portwood See Page 26

Pearwood See Page 28

Kirkwood See Page 30

Maplewood See Page 32

Charleswood See Page 34

Denham See Page 36

Briarwood See Page 38

Brantham See Page 40

Blackford See Page 42

Denford See Page 44

Affordable

Housing

Electrical Sub-Station
Bin Collection Point
Sustainable
Urban Drainage
Existing Electric Pylons



Ingleton

Overview

Complementing a bright, comfortable lounge, french doors transform the kitchen and dining room into an airy, adaptable space. A separate laundry adjoins the downstairs WC, and the family bathroom shares the first floor with three bedrooms, including an en-suite principal bedroom with built-in storage space.

Ground Floor

Lounge 3.53m x 4.44m 11'7" x 14'7"

Kitchen/Dining 3.27m x 3.80m 10'9" x 12'6"

Laundry 1.11m x 1.92m 3'8" x 6'4"

WC 1.11m x 1.78m 3'8" x 5'10"

First Floor

Principal Bedroom 2.98m x 3.23m 9'9" x 10'7"

En-Suite 1.18m x 1.98m 3'10" x 6'6"

Bedroom 2 2.37m x 3.22m 7'10" x 10'7"

Bedroom 3 2.00m x 2.14m 6'7" x 7'0"

Bathroom 2.37m x 1.70m 7'10" x 5'7"

Floor Space

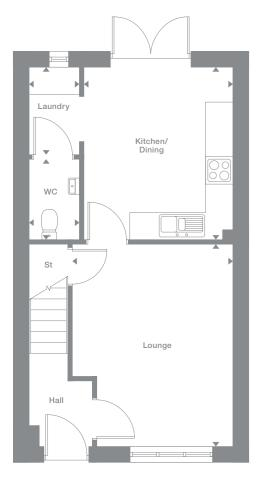
806 sq ft

Elevational style and materials may vary depending on plot location. Please see Development Sales Manager for details

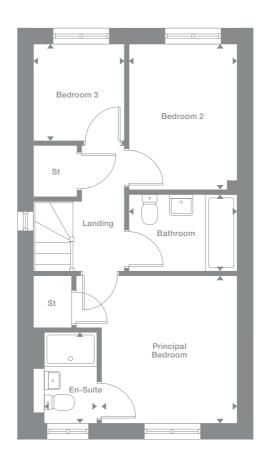
Plots may be a mirror image of the floor plans. Please see Development Sales Manager for details



Ground Floor



First Floor



Photography represents typical Miller Homes' interiors and exteriors. All plans in this brochure are not drawn to scale and are for illustrative purposes only. Consequently, they do not form part of any contract. Room layouts are provisional and may be subject to alteration. Please refer to the 'Important Notice' section at the back of this brochure for more information.

12 Pearwood Gardens Notice' section at the back of this brochure for more information. Pearwood Gardens 13

Overton

Overview

With its bright lounge and light, airy kitchen, where french doors add a focal point to the dining area, this attractive home is ideal for entertaining. There is a dedicated laundry space, and the principal bedroom includes an en-suite shower and a generously sized cupboard.

Ground Floor

Lounge 3.56m x 4.49m 11'8" x 14'9"

Kitchen/Dining 3.31m x 3.83m 10'10" x 12'7"

Laundry 1.11m x 1.96m 3'8" x 6'5"

WC 1.11m x 1.78m 3'8" x 5'10"

First Floor

Principal Bedroom 3.09m x 3.28m 10'2" x 10'9"

En-Suite

1.18m x 2.03m 3'10" x 6'8"

Bedroom 2 2.37m x 3.26m 7'10" x 10'8"

Bedroom 3 2.04m x 2.17m 6'8" x 7'2"

Bathroom 2.37m x 1.69m 7'10" x 5'7"

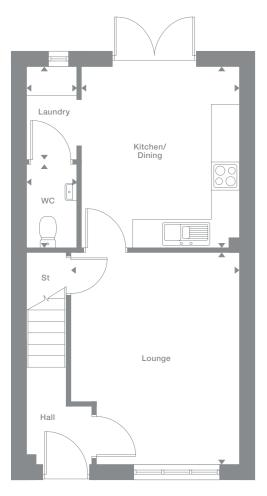
Floor Space 819 sq ft

Elevational style and materials may vary depending on plot location. Please see Development Sales Manager for details

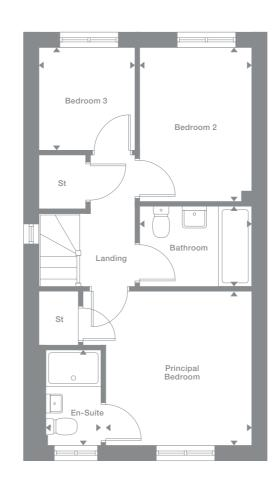
Plots may be a mirror image of the floor plans. Please see Development Sales Manager for details



Ground Floor



First Floor





Photography represents typical Miller Homes' interiors and exteriors. All plans in this brochure are not drawn to scale and are for illustrative purposes only. Consequently, they do not form part of any contract. Room layouts are provisional and may be subject to alteration. Please refer to the 'Important Notice' section at the back of this brochure for more information.

Wilton

Overview

With dual aspect windows in the lounge and the kitchen, and french doors in the dining area, this is a delightfully light, airy home. Upstairs, in addition to the family bathroom there are three bedrooms, one of them en-suite and another with dual aspect outlooks.

Ground Floor

Lounge 4.65m x 2.98m 15'3" x 9'9"

Kitchen 2.88m x 3.42m

9'6" x 11'3" Dining 1.76m x 2.32m

5'10" x 7'8" WC

1.67m x 1.00m 5'6" x 3'3"

First Floor Principal Bedroom 3.32m x 2.98m 10'11" x 9'9"

En-Suite

1.00m x 2.75m 3'4" x 9'0"

Bedroom 2

2.53m x 3.42m 8'4" x 11'3"

Bedroom 3

2.02m x 3.42m 6'8" x 11'3"

Bathroom

1.70m x 1.96m 5'7" x 6'5"

Floor Space

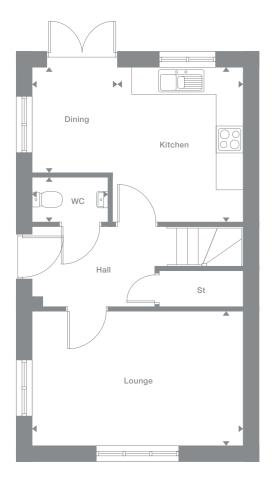
837 sq ft

Elevational style and materials may vary depending on plot location. Please see Development Sales Manager for details

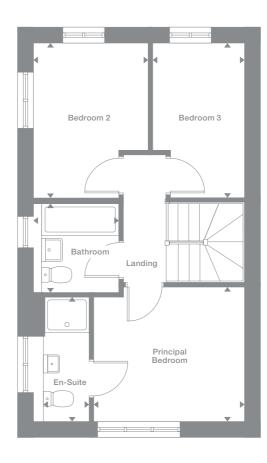
Plots may be a mirror image of the floor plans. Please see Development Sales Manager for details



Ground Floor



First Floor



Photography represents typical Miller Homes' interiors and exteriors. All plans in this brochure are not drawn to scale and are for illustrative purposes only. Consequently, they do not form part of any contract. Room layouts are provisional and may be subject to alteration. Please refer to the 'Important Notice' section at the back of this brochure for more information.

Kingston

Overview

Both the lounge and the kitchen are dual aspect, with the bay window of the lounge and french doors in the dining area adding to the light, open ambience. One of the three bedrooms is also dual aspect, while the principal bedroom includes en-suite facilities.

Ground Floor

Lounge 4.68m x 3.91m 15'5" x 12'10"

Kitchen 2.91m x 3.45m 9'7" x 11'4"

Dining 1.76m x 2.40m 5'10" x 7'11"

WC 1.67m x 0.96m 5'6" x 3'2"

First Floor

Principal Bedroom 3.37m x 3.01m 11'1" x 9'11"

En-Suite 1.01m x 2.78m 3'4" x 9'2"

Bedroom 2 2.56m x 3.46m 8'5" x 11'4"

Bedroom 3 2.02m x 3.46m 6'8" x 11'4"

Bathroom 1.70m x 1.96m 5'7" x 6'5"

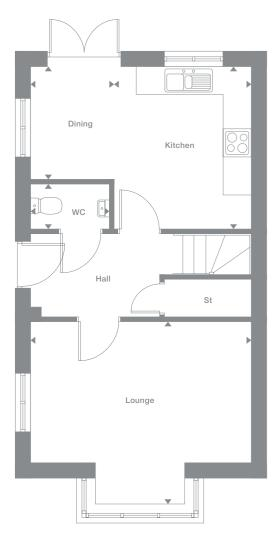
Floor Space 869 sq ft

Elevational style and materials may vary depending on plot location. Please see Development Sales Manager for details

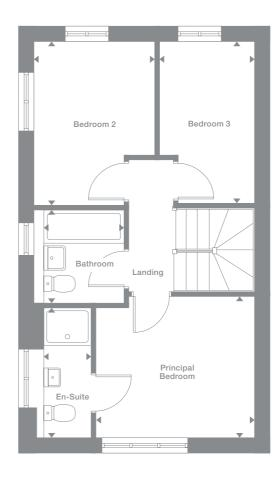
Plots may be a mirror image of the floor plans. Please see Development Sales Manager for details



Ground Floor



First Floor



Photography represents typical Miller Homes' interiors and exteriors. All plans in this brochure are not drawn to scale and are for illustrative purposes only. Consequently, they do not form part of any contract. Room layouts are provisional and may be subject to alteration. Please refer to the 'Important Notice' section at the back of this brochure for more information.

Pearwood Gardens

Pearwood Gardens

Pearwood Gardens

Pearwood Gardens

Hampton

Overview

The superb kitchen, with its dining area opening to the garden and separate laundry, and the light, elegant lounge form a flexible backdrop to everyday life. The family bathroom shares the first floor with three bedrooms, and the en-suite principal bedroom features a dressing area.

Lounge 3.42m x 3.57m 11'3" x 11'9"

Kitchen

3.43m x 3.06m 11'3" x 10'0"

Dining 5.47m x 2.38m 17'11" x 7'10"

WC 1.95m x 1.47m 6'5" x 4'10"

Ground Floor

First Floor Principal Bedroom 3.30m x 3.14m 10'10" x 10'4"

En-Suite

2.18m x 1.87m 7'2" x 6'2"

Dressing 2.07m x 1.68m 6'10" x 5'6"

Bedroom 2

2.81m x 3.85m 9'3" x 12'8"

Bedroom 3

2.56m x 3.65m 8'5" x 12'0"

Bathroom

1.98m x 2.21m 6'6" x 7'3"

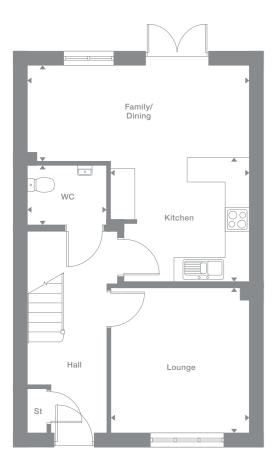
Floor Space 1,050 sq ft

Elevational style and materials may vary depending on plot location. Please see Development Sales Manager for details

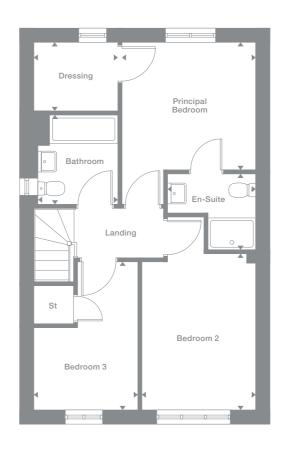
Plots may be a mirror image of the floor plans. Please see Development Sales Manager for details



Ground Floor



First Floor



Photography represents typical Miller Homes' interiors and exteriors. All plans in this brochure are not drawn to scale and are for illustrative purposes only. Consequently, they do not form part of any contract. Room layouts are provisional and may be subject to alteration. Please refer to the 'Important Notice' section at the back of this brochure for more information.

Hudson

Overview

The hall opens on to an elegant square lounge offering endless options for layout, and a stylish, practical kitchen with separate laundry. French doors add a focal point to the dining area, and the luxurious en-suite principal bedroom features a dressing area.

Lounge 3.51m x 3.60m 11'6" x 11'10"

Kitchen

2.45m x 3.14m 8'1" x 10'4"

Laundry 1.81m x 1.82m 5'11" x 6'0"

Dining 3.08m x 3.14m 10'1" x 10'4"

WC

1.45m x 1.82m 4'9" x 6'0"

Ground Floor

First Floor Principal Bedroom 2.80m x 3.15m 9'2" x 10'4"

En-Suite

2.42m x 1.18m 7'11" x 3'11"

Dressing

2.64m x 1.20m 8'8" x 3'11"

Bedroom 2 3.25m x 3.30m

10'8" x 10'10"

Bedroom 3 2.19m x 3.42m

7'2" x 11'3"

Bathroom

1.90m x 2.15m 6'3" x 7'1"

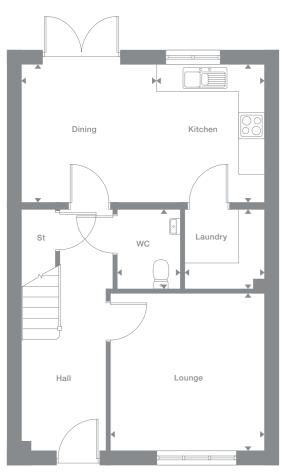
Floor Space 1,050 sq ft

Elevational style and materials may vary depending on plot location. Please see Development Sales Manager for details

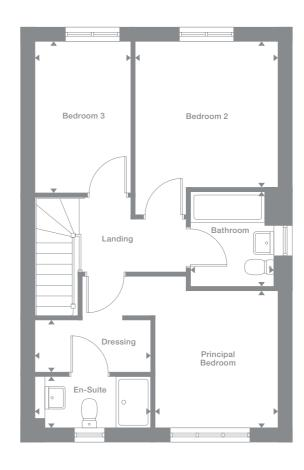
Plots may be a mirror image of the floor plans. Please see Development Sales Manager for details



Ground Floor



First Floor



Photography represents typical Miller Homes' interiors and exteriors. All plans in this brochure are not drawn to scale and are for illustrative purposes only. Consequently, they do not form part of any contract. Room layouts are provisional and may be subject to alteration. Please refer to the 'Important Notice' section at the back of this brochure for more information.

Linton

Overview

The light, wellproportioned lounge opens on to a bright kitchen with feature french doors in the dining area. One of the three bedrooms is en-suite with a walk-through dressing area, bedrooms two and three include a useful cupboard, and the family bathroom is complemented by a downstairs WC.

Ground Floor

Lounge 3.47m x 4.62m 11'5" x 15'2"

Kitchen/Dining 5.71m x 3.50m 18'9" x 11'6"

WC 1.80m x 1.46m 5'11" x 4'10"

10'0" x 15'1" En-Suite

2.40m x 1.18m 7'11" x 3'11"

First Floor

3.05m x 4.60m

Principal Bedroom

Dressing 3.05m x 1.41m 10'0" x 4'8"

Bedroom 2 4.46m x 3.21m 14'8" x 10'7"

Bedroom 3 4.46m x 2.73m 14'8" x 9'0"

Bathroom 1.90m x 2.15m 6'3" x 7'1"

Floor Space 1,104 sq ft

Elevational style and materials may vary depending on plot location. Please see Development Sales Manager for details

* Optional door to garage

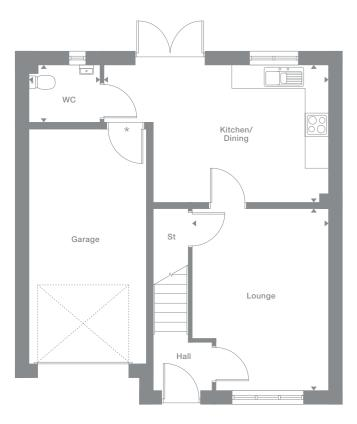
Plots may be a mirror image of the floor plans. Please see Development Sales Manager for details



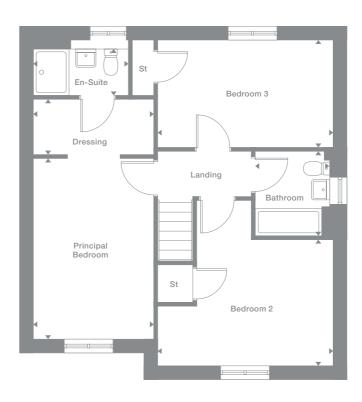
25

Pearwood Gardens

Ground Floor



First Floor



Portwood

Overview

The magnificent dual aspect, L-shaped family room extends into a light-filled dining area opening to the garden, and a stylish, ergonomic galley kitchen with a separate laundry. The bathroom has a separate shower, and the four bedrooms include an en-suite principal bedroom with dressing room.

Lounge 2.93m x 4.08m 9'7" x 13'5"

Kitchen

3.45m x 2.70m 11'4" x 8'10"

Laundry 1.91m x 1.71m 6'4" x 5'7"

Dining 3.03m x 4.16m 9'11" x 13'8"

Family 3.03m x 2.76m 9'11" x 9'1"

WC 1.91m x 0.90m 6'4" x 2'11"

Ground Floor

First Floor Principal Bedroom 3.14m x 2.75m 10'4" x 9'0"

En-Suite

1.97m x 1.55m 6'6" x 51"

Dressing

1.85m x 1.97m 6'1" x 6'6"

Bedroom 2 2.93m x 3.81m 9'7" x 12'6"

Bedroom 3 3.72m x 2.44m 12'3" x 8'0"

Bedroom 4/Study 2.15m x 3.02m 7'1" x 9'11"

Bathroom 2.05m x 1.69m 6'9" x 5'7"

Floor Space 1,212 sq ft

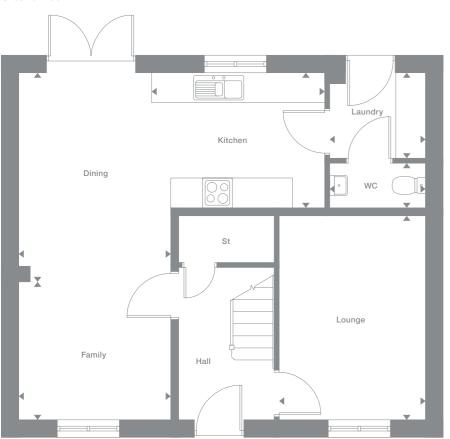
Elevational style and materials may vary depending on plot location. Please see Development Sales Manager for details

Stair bulkhead

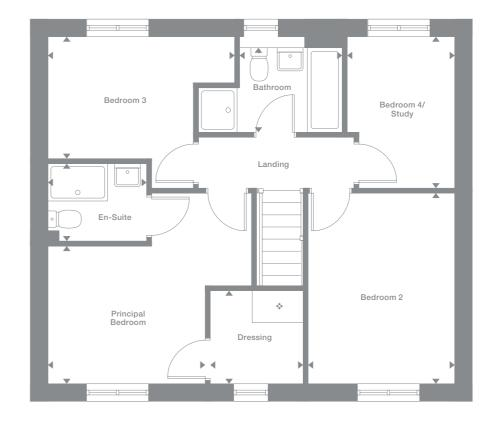
Plots may be a mirror image of the floor plans. Please see Development Sales Manager for details



Ground Floor



First Floor



Pearwood

Overview The L-shaped, dual aspect family room, extending into a galley-style kitchen, presents a fascinating space that changes character as you pass through a dining area with french doors. There is a walk-in hall cupboard, a laundry and the en-suite principal

bedroom includes a dressing room.

Lounge 2.96m x 4.15m 9'9" x 13'7"

Kitchen 3.45m x 2.70m 11'4" x 8'10"

Laundry 1.91m x 1.71m 6'4" x 5'7"

Dining 3.06m x 4.23m 10'1" x 13'11"

Family 3.06m x 2.77m 10'1" x 9'1"

WC 1.91m x 0.90m 6'4" x 2'11"

Ground Floor First Floor

Principal Bedroom 3.18m x 2.76m 10'5" x 9'1"

Dressing

1.85m x 1.97m 6'1" x 6'6"

En-Suite

1.97m x 1.55m 6'6" x 5'1"

Bedroom 2 2.96m x 3.92m

9'9" x 12'10" Bedroom 3 3.76m x 2.50m

12'4" x 8'2"

7'2" x 9'10"

Bedroom 4/Study 2.18m x 2.99m

Bathroom 2.05m x 1.70m 6'9" x 5'7"

Floor Space 1,235 sq ft

Elevational style and materials may vary depending on plot location. Please see Development Sales Manager for details

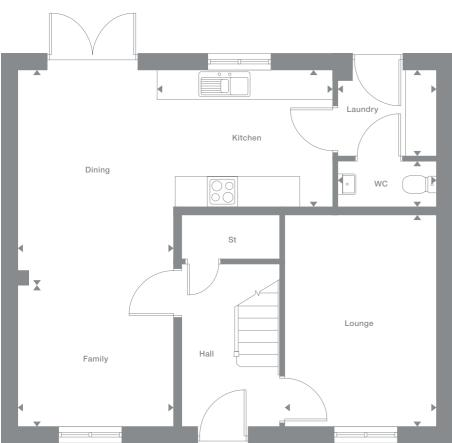
Stair bulkhead

Plots may be a mirror image of the floor plans. Please see Development Sales Manager for details

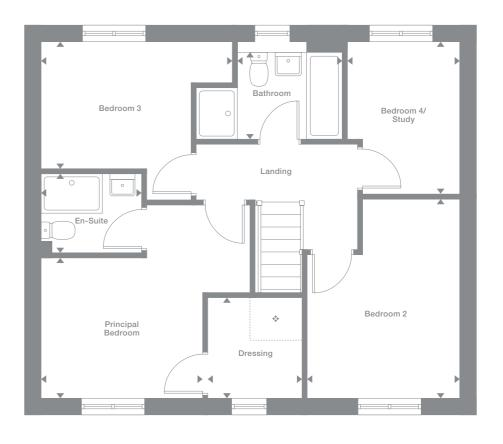


29

Ground Floor



First Floor



Kirkwood

Overview

Extending the full width of the home, the exciting kitchen, dining and family room presents a perfect setting for everyday life. The lounge incorporates a bay window, the bathroom includes a separate shower and one of the four bedrooms is en-suite with a dressing area.

Ground Floor

Lounge 2.95m x 4.43m 9'8" x 14'7"

Kitchen

2.86m x 2.68m 9'5" x 8'10"

Laundry 1.80m x 1.26m 5'11" x 4'2"

Dining2.16m x 2.68m
7'1" x 8'10"

Family 3.14m x 2.36m 10'4" x 7'9"

WC 1.44m x 1.26m 4'9" x 4'2"

Floor First Floor

Principal Bedroom 4.03m x 2.74m 13'3" x 9'0"

En-Suite

2.60m x 1.19m 8'6" x 3'11"

Dressing 2.60m x 1.42m 8'6" x 4'8"

Bedroom 2 2.95m x 3.91m 9'8" x 12'10"

Bedroom 3 3.04m x 2.87m 10'0" x 9'5"

Bedroom 4 2.60m x 3.94m 87" x 1211"

Bathroom 2.33m x 2.87m 7'8" x 9'5"

Floor Space 1,240 sq ft

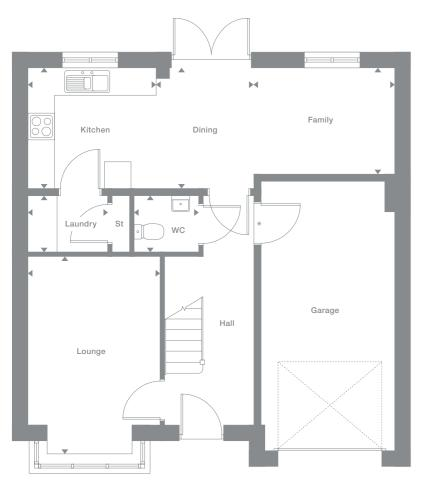
Elevational style and materials may vary depending on plot location. Please see Development Sales Manager for details

* Optional door to garage

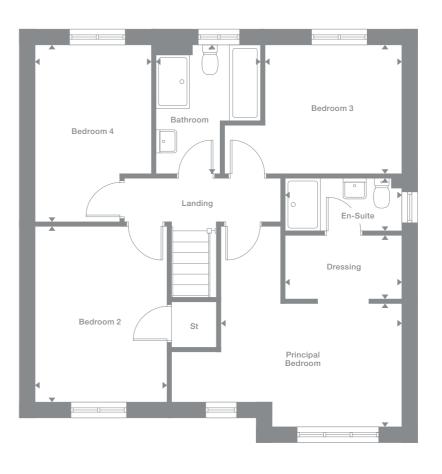
Plots may be a mirror image of the floor plans. Please see Development Sales Manager for details



Ground Floor



First Floor



Maplewood

Overview

Dominated by a classic bay window, the lounge's elegant appeal complements the lively informality of the family dining kitchen, with its twin windows, french doors and separate laundry. The en-suite principal bedroom has a walkthrough dressing area, and bedroom two includes a useful cupboard.

Lounge 2.98m x 4.72m 9'10" x 15'6"

Kitchen

2.86m x 2.68m 9'5" x 8'10"

Laundry 1.76m x 1.26m 5'9" x 4'2"

Dining 2.23m x 2.68m 7'4" x 8'10"

Family

3.15m x 2.41m 10'4" x 7'11"

WC

1.44m x 1.26m 4'9" x 4'2"

Ground Floor First Floor

Principal Bedroom 4.06m x 2.82m

En-Suite

2.63m x 1.18m 8'8" x 3'10"

9'10" x 12'6"

2.54m x 4.10m 8'4" x 13'6"

3.06m x 2.91m 10'1" x 9'7"

2.45m x 2.91m 8'1" x 9'7"

13'4" x 9'3"

Dressing

2.63m x 1.38m 8'8" x 4'7"

Bedroom 2 2.98m x 3.82m

Bedroom 3

Bedroom 4

Bathroom

Floor Space 1,269 sq ft

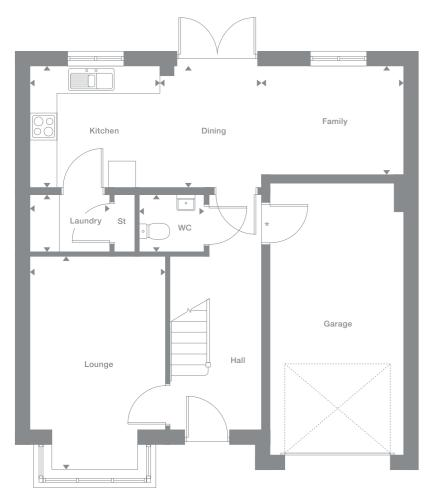
Elevational style and materials may vary depending on plot location. Please see Development Sales Manager for details

* Optional door to garage

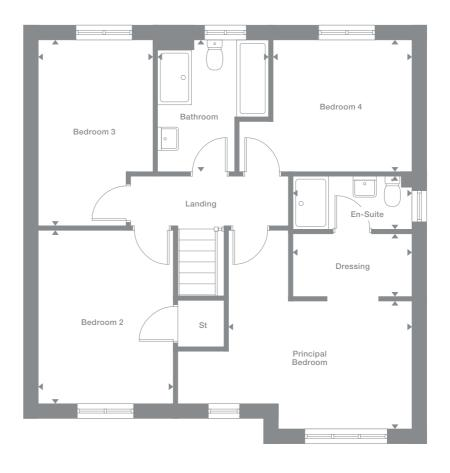
Plots may be a mirror image of the floor plans. Please see Development Sales Manager for details



Ground Floor



First Floor



Charleswood

Overview

From the striking bay-windowed lounge to the four bedrooms, one a sumptuous en-suite bedroom with a dressing area, this is a home of unmistakable prestige. The family kitchen and dining room, with dual windows, french doors and separate laundry, is perfect for lively social gatherings.

Ground Floor

Lounge 3.17m x 4.58m 10'5" x 15'0"

Kitchen 3.16m x 2.86m 10'5" x 9'5"

Laundry 1.85m x 1.50m 6'l" x 4'l"

Dining 2.08m x 2.86m 6'10" x 9'5"

Family 3.14m x 2.86m 10'4" x 9'5"

WC 1.80m x 1.50m 5'11" x 4'11"

First Floor

Principal Bedroom 5.11m x 3.03m 16'9" x 9'11"

En-Suite 2.57m x 1.43m 8'5" x 4'8"

Dressing 2.57m x 1.35m 8'5" x 4'5"

Bedroom 2 3.17m x 3.52m 10'5" x 11'7"

Bedroom 3 4.52m x 2.55m 14'10" x 8'5"

Bedroom 4 3.77m x 2.96m 12'4" x 9'9"

Bathroom 1.83m x 2.22m 6'0" x 7'4"

Floor Space

1,378 sq ft

Elevational style and materials may vary depending on plot location. Please see Development Sales Manager for details

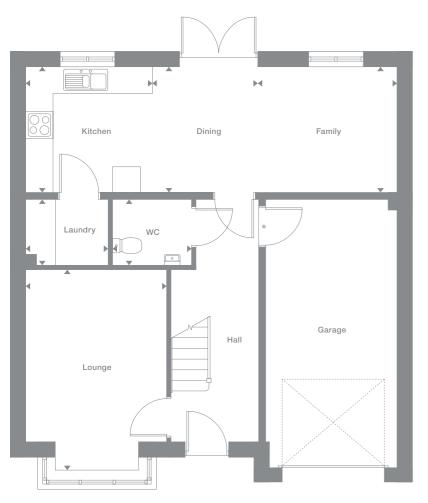
* Optional door to garage

Plots may be a mirror image of the floor plans. Please see Development Sales Manager for details



35

Ground Floor



First Floor



Photography represents typical Miller Homes' interiors and exteriors. All plans in this brochure are not drawn to scale and are for illustrative purposes only. Consequently, they do not form part of any contract. Room layouts are provisional and may be subject to alteration. Please refer to the 'Important Notice' section at the back of this brochure for more information.

34 Pearwood Gardens Notice's ection at the back of this brothure for more information. Pearwood Gardens

Denham

Overview

The stylish, inviting lounge, with its beautiful bay-window, complements a breathtaking family kitchen and dining room, a natural hub for everyday life that will also add pleasure to large, lively social gatherings. With its walk-through dressing area, the en-suite principal bedroom provides a sumptuous retreat.

Lounge 3.21m x 4.76m 10'6" x 15'8"

Kitchen

3.16m x 2.86m 10'5" x 9'5"

Dining 2.15m x 2.86m 7'1" x 9'5"

Family 3.15m x 2.86m 10'4" x 9'5"

Laundry 1.85m x 1.50m 6'1" x 4'11"

WC 1.80m x 1.50m 5'11" x 4'11"

Ground Floor First Floor

Principal Bedroom 5.15m x 3.10m 16'11" x 10'2"

En-Suite

2.61m x 1.43m 8'7" x 4'8"

Dressing 1.86m x 1.29m 6'2" x 4'3"

Bedroom 2 3.21m x 3.48m 10'6" x 11'5"

Bedroom 3 4.54m x 2.55m 14'11" x 8'5"

Bedroom 4 3.82m x 2.91m

12'6" x 9'7" Bathroom 1.90m x 2.22m 6'3" x 7'4"

Floor Space 1,390 sq ft

Elevational style and materials may vary depending on plot location. Please see Development Sales Manager for details

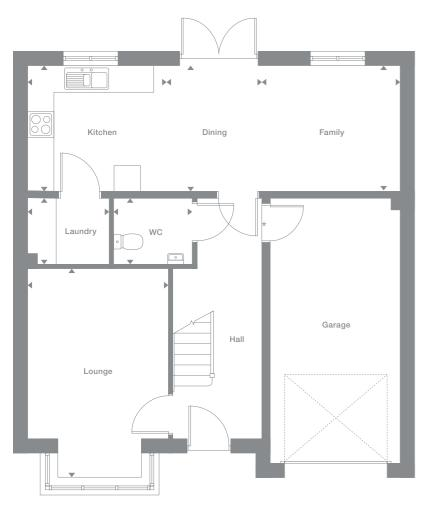
* Optional door to garage

Plots may be a mirror image of the floor plans. Please see Development Sales Manager for details



37

Ground Floor



First Floor



Photography represents typical Miller Homes' interiors and exteriors. All plans in this brochure are not drawn to scale and are for illustrative purposes only. Consequently, they do not form part of any contract. Room layouts are provisional and may be subject to alteration. Please refer to the 'Important Notice' section at the back of this brochure for more information.

Briarwood

Overview

With its stylish lounge and airy, open-plan kitchen and dining room, this superb home is perfect for lively gatherings. There is a separate laundry and a dedicated study, and the bathroom and four bedrooms, one of them en-suite, are reached by a bright gallery landing.

Ground Floor

Lounge 3.56m x 4.47m 11'8" x 14'8"

11'8" x 10'3" En-Suite 2.16m x 1.30m 7'1" x 4'3"

Principal Bedroom

First Floor

3.56m x 3.13m

Kitchen 3.36m x 2.99m

11'0" x 9'10"

Laundry 2.08m x 1.80m

Bedroom 2 3.62m x 3.51m 6'10" x 5'11" 11'11" x 11'6"

Family/Dining 3.91m x 3.84m 12'10" x 12'7"

Bedroom 3 4.19m x 2.75m 13'9" x 9'0"

Study 2.08m x 1.97m

Bedroom 4 2.99m x 2.73m 9'10" x 9'0"

6'10" x 6'6" WC 2.08m x 1.52m 6'10" x 5'0"

Bathroom 2.38m x 2.16m

7'10" x 7'1"

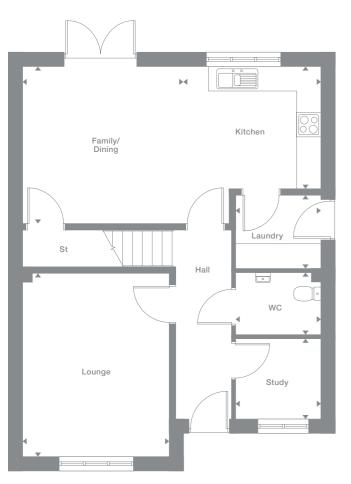
Floor Space 1,419 sq ft

Elevational style and materials may vary depending on plot location. Please see Development Sales Manager for details

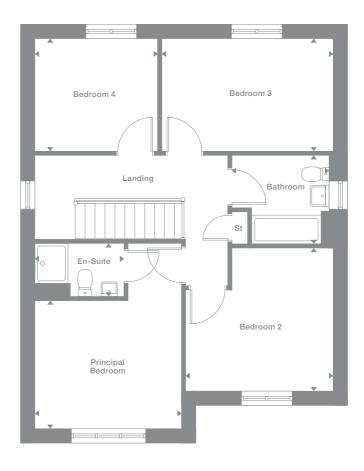
Plots may be a mirror image of the floor plans. Please see Development Sales Manager for details



Ground Floor



First Floor



Photography represents typical Miller Homes' interiors and exteriors. All plans in this brochure are not drawn to scale and are for illustrative purposes only. Consequently, they do not form part of any contract. Room layouts are provisional and may be subject to alteration. Please refer to the 'Important Notice' section at the back of this brochure for more information.

Brantham

Overview

The elegant baywindowed façade introduces a wonderfully stylish and impressive home. The formal lounge complements a bright, open family kitchen and dining room, a natural social space. There is a dedicated study, and the gallery landing leads to four bedrooms, one of them en-suite.

Ground Floor

Lounge 3.63m x 5.40m 11'11" x 17'9"

Kitchen

3.36m x 2.99m

11'0" x 9'10"

7'3" x 4'3" Bedroom 2

Laundry 2.08m x 1.80m 6'10" x 5'11"

3.62m x 3.58m 11'11" x 11'9"

Family/Dining 3.98m x 3.88m 13'1" x 12'9"

Bedroom 3 4.17m x 2.76m 13'8" x 9'1"

First Floor

3.63m x 3.17m

2.20m x 1.30m

11'11" x 10'5"

En-Suite

Principal Bedroom

Study 2.08m x 2.11m 6'10" x 6'11"

Bedroom 4 3.08m x 2.74m 10'1" x 9'0"

WC 2.08m x 1.45m 6'10" x 4'9"

Bathroom 2.38m x 2.15m 7′10" x 7′1"

Floor Space

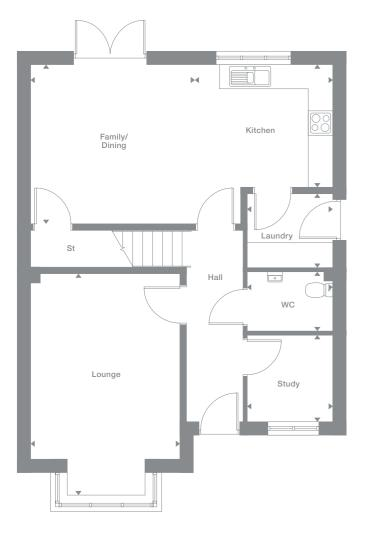
1,463 sq ft

Elevational style and materials may vary depending on plot location. Please see Development Sales Manager for details

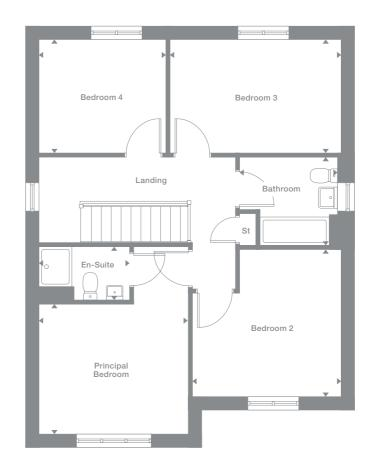
Plots may be a mirror image of the floor plans. Please see Development Sales Manager for details



Ground Floor



First Floor





Photography represents typical Miller Homes' interiors and exteriors. All plans in this brochure are not drawn to scale and are for illustrative purposes only. Consequently, they do not form part of any contract. Room layouts are provisional and may be subject to alteration. Please refer to the 'Important Notice' section at the back of this brochure for more information.

Blackford

Overview

The bay-windowed lounge shares the ground floor with a dramatic family kitchen and dining room opening to the garden, adjoining a practical laundry leading to a convenient WC. Upstairs five bedrooms, two of them en-suite and one with a dressing room, accompany a family bathroom.

Ground Floor

Lounge 3.32m x 5.41m 10'11" x 17'9"

Kitchen 4.30m x 2.92m 14'1" x 9'7"

Laundry 1.70m x 1.85m 5'8" x 6'1"

Family/Dining 4.10m x 3.61m 13'6" x 11'10"

WC 1.70m x 0.97m 5'8" x 3'3"

First Floor

Principal Bedroom 3.32m x 3.06m 10'11" x 10'0"

En-Suite 1 1.42m x 3.05m 4'8" x 10'0"

Dressing 2.22m x 1.58m 7'4" x 5'2"

Bedroom 2 3.52m x 3.79m 11'7" x 12'5"

En-Suite 2 1.25m x 2.06m 4'2" x 6'9"

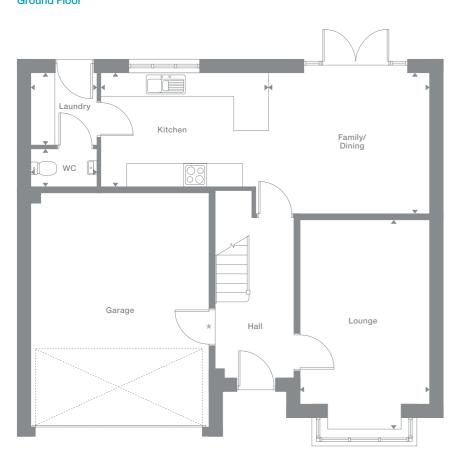
Bedroom 3 2.97m x 3.65m 9'9" x 12'0"

Bedroom 4 2.78m x 2.97m 9'1" x 9'9"

Bedroom 5 3.50m x 2.15m 11'6" x 7'1"

Bathroom 2.16m x 1.70m 7'1" x 5'7"

Ground Floor



Floor Space 1,534 sq ft

Elevational style and materials may vary depending on plot location. Please see Development Sales Manager for details

for details

* Optional garage door

Plots may be a mirror image of the floor plans. Please see Development Sales Manager for details



First Floor



Denford

Overview

From the assured elegance of the baywindowed lounge to the five bedrooms, two of them en-suite and one with a dressing room, this is a breathtakingly impressive home. The L-shaped family kitchen, with its french doors and galley-style workspace, is perfect for large, lively gatherings.

Ground

Lounge 3.78m x 4.78m 12'5" x 15'8"

Kitchen 4.18m x 2.81m 13'9" x 9'3"

Laundry 1.88m x 1.74m 6'2" x 5'9"

Dining 4.04m x 2.81m 13'3" x 9'3"

Family 4.04m x 2.75m 13'3" x 9'0"

WC 1.88m x 0.97m 6'2" x 3'2"

Ground Floor

Principal Bedroom 3.78m x 3.12m 12'5" x 10'3"

First Floor

En-Suite 1 2.46m x 1.18m 8'1" x 3'10"

Dressing 1.67m x 2.17m 5'6" x 7'2"

Bedroom 2 3.03m x 3.65m 9"11" x 12"0"

En-Suite 2 1.96m x 1.51m 6'5" x 4'11"

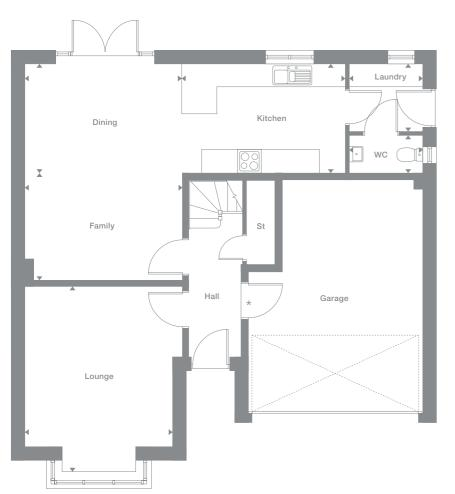
Bedroom 3 3.96m x 2.91m 13'0" x 9'7"

Bedroom 4 2.99m x 2.91m 9'10" x 9'7"

Bedroom 5 4.24m x 2.47m 13'11" x 8'1"

Bathroom 2.67m x 1.95m 8'9" x 6'5"

Ground Floor



Floor Space 1,640 sq ft

Elevational style and materials may vary depending on plot location. Please see Development Sales Manager for details

* Optional garage door

Plots may be a mirror image of the floor plans. Please see Development Sales Manager for details



45

First Floor



Photography represents typical Miller Homes' interiors and exteriors. All plans in this brochure are not drawn to scale and are for illustrative purposes only. Consequently, they do not form part of any contract. Room layouts are provisional and may be subject to alteration. Please refer to the 'Important Notice' section at the back of this brochure for more information.

44 Pearwood Gardens Notice' section at the back of this brochure for more information. Pearwood Gardens

The Miller Difference

The Miller Difference Every home we build is the start of an adventure. For more than 90 years we've watched people stamp their individual personalities on the homes we build. What we create is your ready to be shaped starting point. Our job around your lifestyle. is to make sure it's the best one possible.

Shaped around you

For more than three generations, we've been listening to our customers. We know what you expect: the highest quality materials, the most skilled workmanship,

Figures and statistics matter. We have, for example, a five star rating for Customer Satisfaction, the best possible, from the Home Builders

Built on trust

Federation.

Even more important, though, is the feedback we get from our customers. After we've been with them on the journey from their first enquiry to settling into their new home, well over 90% say they would recommend us. That's the real measure of the trust they place

Helping where we can

You might already have a clear picture of life in your new home. Or it might be a blank canvas. Either way, getting there is an exciting journey of discovery. And we're here to help.

From the first time you contact us, whether by phone, video call or a tour of a show home, we'll be listening carefully. Only you know what you want, but we'll be working with you to achieve it.

And we'll still be on hand, ready to help, long after you move in, quietly sharing your pride and satisfaction

Pushing up standards

locations and superb architectural design to meticulous construction same high standards. work and exceptional finishes, our expertise is through your choices, widely acknowledged. Our award-winning developments embrace state-of-the art technologies and green thinking, but we never lose sight of the importance of craftsmanship. Every step is subject to rigorous Quality Assurance checks, and we reward our highly

trained teams for safe

and careful practice.

From beautiful

A smooth customer journey

Our award-winning service reflects the As we guide you decades of experience inform every step. So you can relax and enjoy the journey, knowing you have all the information you need.

With you every step of the way

quickly be moulded to After meeting your Development Sales your personal choices. Manager, who will help So will our service. you choose and buy Once you tell us how your new home, you'll you want to keep in be introduced to your touch, whether by phone, text, email, Site Manager, who will be responsible our custom designed for every aspect of app or via our website, the building work. that's how we'll keep They'll both be happy you regularly updated to answer any and informed. You'll questions you have. be able to access all the records of

Fully involved Your new home will

meetings, and see what happens next. Even before you move in, there's the excitement of planning your interior. Choosing tiles and worktops, making decisions about appliances. We'll help wherever we can. Our Visualiser, for example, can help you make selections online then see them for real in the Sales Centre. Already, it's becoming your own, personal, space.

Make it your own

At a safe time during building, we'll invite you to visit your new home for a Progress Meeting where you can see the craftsmanship and attention to detail for yourself before it's covered up by fittings

and finishes.

A place to grow

For us, the mark of success is seeing every home become unique, an individual reflection of the people who live there, and watching it become part of a thriving community.

> By creating sustainable homes, in sustainable communities, we're helping to build a sustainable future for everyone. Including ourselves.











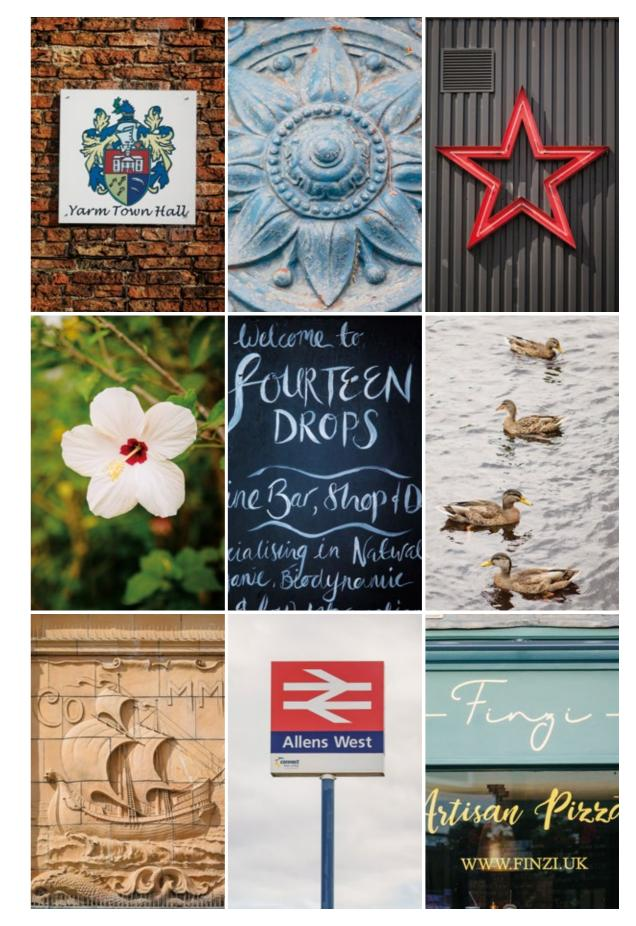






The many village and community halls in Eaglescliffe and the surrounding villages host a spectrum of activities. Egglescliffe Community Centre, just over half a mile away, presents craft fairs and fitness classes, amateur drama and a computer café alongside special events like live shows, quiz nights and beer festivals. A wide choice of gyms, cinemas, theatres and music venues can be found in the nearby towns.





Eaglescliffe Golf Club's beautiful and challenging Teesside course is just a few yards from Eaglescliffe Station, and opportunities for walking and cycling include the Teesside Way, extending from the East Coast through Barnard Castle to Dufton in the west. The route runs through the grounds of Preston Park and Museum, a mile and a half from Pearwood Gardens. Attractions at Preston Park range from adventure play and skateboarding areas, Butterfly World and riverboat trips to a small gauge railway. The Museum includes a Victorian street with working shops, art exhibitions and local history displays, and there are regular family events in the grounds.





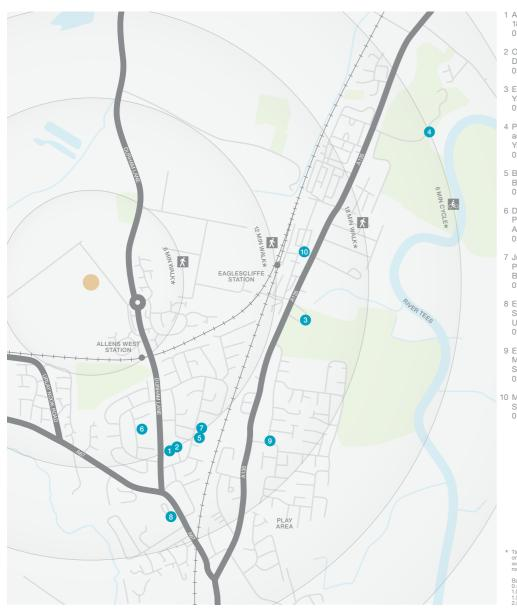


There are two primary schools within approximately ten minutes' walk. Durham Road Primary is rated 'Good' by Ofsted, and Junction Farm Primary as 'Outstanding', while Butterfield Preschool, in the grounds of Junction Farm Primary, provides nursery facilities. Egglescliffe School and Sixth Form College, a little further away, is also rated 'Outstanding'. Eaglescliffe Medical Practice, staffed by five GPs with nursing support, is less than a mile from the development, and there is a dental surgery, Mydentist, near Eaglescliffe Station.

51

Useful Contacts


When you leave the car at home and explore the local area by foot or bicycle, you get to know it so much better. And by using local shops and services, you'll help to keep the neighbourhood vibrant and prosperous. Every place has its own personality, and once you move in you'll soon find your favourite walks, and the shops you like best. As a starting point this map shows some of the most useful features and services within a short stroll or bike ride.



- 1 Alphega Pharmacy 18 Durham Lane 01642 782 676
- 2 Orchard Post Office Durham Lane 01642 784 409
- 3 Eaglescliffe Golf Club Yarm Road 01642 780 238
- 4 Preston Park Museum and Grounds Yarm Road 01642 527 375
- 5 Butterfield Pre-school Butterfield Drive 01642 188 499
- 6 Durham Lane Primary School Amberley Way 01642 780 742
- 7 Junction Farm Primary School Butterfield Drive 01642 781 586
- 8 Egglescliffe School and Sixth Form College Urlay Nook Road 01642 352 570
- 9 Eaglescliffe Medical Practice Sunningdale Drive 01642 780 113
- 10 Mydentist Station Road 01642 790 540

* Times stated are averages based on approximate distances and would be dependent on the route taken.

> Based on: 0.5km = 5 to 7 mins walk 1.0km = 10 to 14 mins wal 1.5km = 15 to 21 mins wa 2.0km = 5 to 8 mins cycle



Please see millerhomes.co.uk for development opening times or call 03308 189 959

past the turn-off for Yarm, and at the next junction leave the A66 to join Durham Lane, signposted for Eaglescliffe. After one and threequarter miles, at the roundabout take the third exit and Pearwood Gardens is straight ahead. From the A66

eastbound

From the A66 westbound

Stay on the A66

A mile after passing the turn-off for Bishopton on the left, leave the A66 following signs for Redmarshall and Eaglescliffe. Take the fourth roundabout exit to cross the A66, then the second roundabout exit into Durham Lane. After one and three quarter miles, at the roundabout take the third exit and Pearwood Gardens is straight ahead.

Sat Nav: TS16 0RW









Although every care has been taken to ensure the accuracy of all the information given, the contents do not form part of any contract, or constitute a representation or warranty, and, as such, should be treated as a guide only. Interested parties should check with the Development Sales Manager and confirm all details with their solicitor. The developer reserves the right to amend the specification, as necessary, without prior notice, but to an equal or higher standard. Please note that items specified in literature and showhomes may depict appliances, fittings and decorative finishes that do not form part of the standard specification. The project is a new development which is currently under construction. Measurements provided have not been surveyed on-site. The measurements have been taken from architect's plans, and, as such, may be subject to variation during the course of construction. Not all the units described have been completed at the time of going to print and measurements and dimensions should be checked with the Development Sales Manager and confirmed with solicitors. The location of affordable housing is indicative and the tenure of homes may be subject to change.



Registered Developer

55

90 years of **miller** homes

We've been building homes since 1934, that's three generations of experience. We've learned a lot about people and that's made a big difference to what we do and how we do it.

We're enormously proud of the homes we build, combining traditional craftsmanship with new ideas like low carbon technologies. The big difference is that we don't stop caring once we've finished the building, or when we've sold the house, or even once you've moved in. We're there when you need us, until you're settled, satisfied and inviting your friends round.



Development Opening Times

Please see millerhomes.co.uk for development opening times or call 03308 189 959

Sat Nav: TS16 0RW

millerhomes.co.uk

